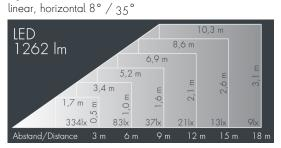
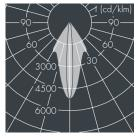
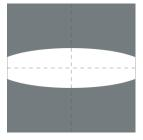


## Monospot 2

8 906 265 039 15 W, 1262 lm, 4000 K neutral white,







Customized solutions and modifications are possible: Special RAL, DB or NCS colours as polyester powder coat, luminaires in 2700 K and other colour temperatures and versions for high ambient temperature.

## **Specification text**

housing made of corrosion-resistant die-cast aluminum AlSi12, polyester powder coated by high-quality and UV-stabilized coating process, Colour: white RAL 9002, all exterior parts are stainless steel, tempered safety glass, anti-reflective coating from 1 side, dark screenprint, silicon gasket, closure with 2 stainless steel screws, for installation on poles  $\varnothing$  60 - 100 mm, tiltable base made of powder coated aluminum, 2 drilled holes  $\varnothing$  9 mm, spacing 95 mm, 1 centre hole  $\varnothing$  13.5 mm, tilt range: 90°, 360° adjustable, cable gland: M16, connecting terminal: 3 pole, highly efficient faceted rotationally symmetrical reflector, integral driver (AC/DC), CRI > 80, max 3 SDCM, service life L90/B10 > 50.000 h,

service life L9o/B1o > 50.000 h,
Beam angle (FWHM): 8° / 35°, luminous flux: 1262 lm,
wattage: 15 W, delivered lumens 84 lm/W, protection type
IP67, protection class II, impact resistance IK08, windage area
0,031 m², dimensions: Ø 133 mm, width 153 mm, weight
1.9 kg

The modular luminaire design makes the replacement of components possible. The product meets the demands of the applicable EU guidelines and product safety regulations and bears the CE and ENEC marks.





IP67 IK08

## Specification

8°/35° Wattage 15 W Beam angle (FWHM) Delivered lumens 84 lm/W Housing colour white RAL 9002 Light source LED 4000 K Power supply cable  $\emptyset$  5 – 9 mm Color Rendering Index CRI > 80 Protection type IP67 Protection class max 3 SDCM Colour tolerance L90/B10 > 50.000 h Lifetime ta 25° C Impact resistance **IK08** on / off Windage area  $0,031 \, \text{m}^2$ Control gear Dimensions  $\varnothing$  133 mm, width 153 mm Input voltage AC 220 - 240 V Weight Input voltage DC 1,90 kg 100 45° Voltage protection 1 kV L/N | 1 kV L/PE Max. ambient temperature ta Luminaires per B16A / C16A 50 / 85