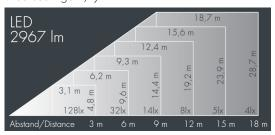
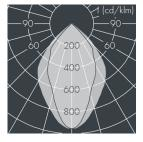


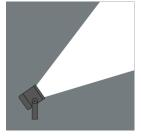


## **Superlight Compact LED**

 $8\,883\,055\,259$   $_{28}\,W$ ,  $_{29}67\,lm$ ,  $_{4}000\,K$  neutral white, 1-10V, wide beam  $_{5}0^{\circ}$  /  $_{72}^{\circ}$ 







Customized solutions and modifications are possible: Special RAL, DB or NCS colours as polyester powder coat, luminaires in 2700 K and other colour temperatures and versions for high ambient temperature.

## Specification text

housing made of die-cast aluminum AlSi12, polyester powder coated by high-quality and UV-stabilized coating process, Colour: silver grey , all exterior parts are stainless steel, tempered safety glass, anti-reflective coating from 1 side, silicon gasket, closure with 2 stainless steel screws, powder coated aluminum mounting bracket with tilt scale: 2 drilled holes Ø 8.5 mm, spacing 70 mm, 1 centre hole Ø 17 mm, tilt range: 120°, cable gland: M20, cable entry: 2, connecting terminal: 5 pole, integral driver (1-10V), CRI > 80, max 2 SDCM, service life L90/B10 > 50.000 h,

Beam angle (FWHM):  $50^{\circ}$  /  $72^{\circ}$ , luminous flux: 2967 lm, wattage: 28 W, delivered lumens 106 lm/W, protection type IP65, protection class I, impact resistance IK08, windage area 0,04 m², dimensions (l×H×W):  $140 \times 175 \times 190$  mm, weight 2.1 kg

The modular luminaire design makes the replacement of components possible. The product meets the demands of the applicable EU guidelines and product safety regulations and bears the CE mark.



IP65 IK08

Max. ambient temperature ta

## Specification

Wattage 28 W

Delivered lumens 106 lm/W

Light source LED 4000 K

Color Rendering Index CRI > 80

Colour tolerance max 2 SDCM

Lifetime ta 25° C L90/B10 > 50.000 h

Control gear 1-10V

50°/72° Beam angle (FWHM) Housing colour silver grey Power supply cable  $\emptyset$  5 - 13 mm Protection type IP65 Protection class Impact resistance **IK08** Windage area  $o,o4m^2$ Dimensions 140 × 175 × 190 mm Weight 2,10 kg

45°